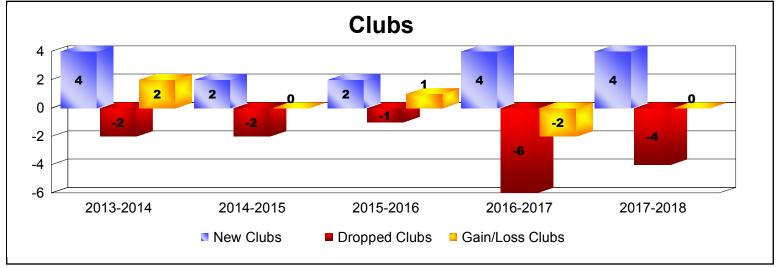
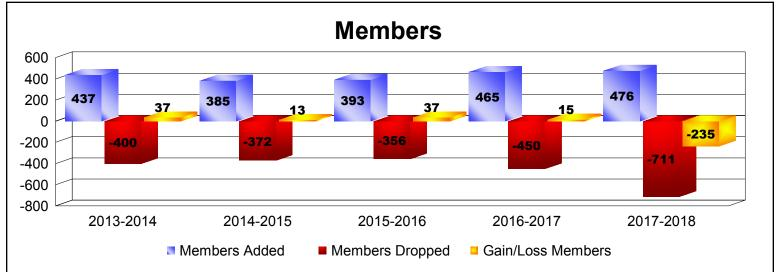
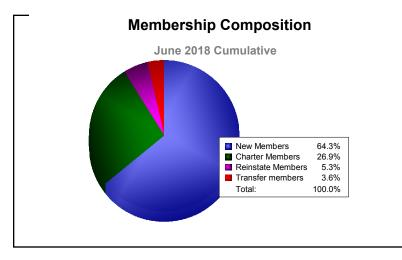
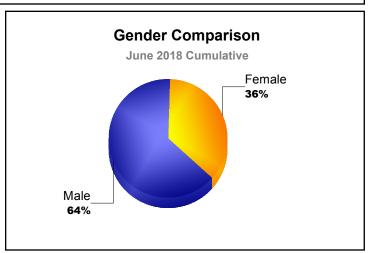
District 2 E2 As of June 2018 Cumulative

Year	New Clubs	Dropped Clubs	Gain/ Loss Clubs	New Members	Charter Members	Reinstate Members	Transfer Members	Total Member Added	Total Members Dropped	Gain/ Loss Members
2013-2014	4	-2	2	290	97	18	32	437	-400	37
2014-2015	2	-2	0	270	79	11	25	385	-372	13
2015-2016	2	-1	1	260	68	40	25	393	-356	37
2016-2017	4	-6	-2	286	132	19	28	465	-450	15
2017-2018	4	-4	0	306	128	25	17	476	-711	-235
Average	3	-3	0	282	101	23	25	431	-458	-27









MBR0065 Page 1 of 1 8/27/2018 9:20:48AM